LEWIS COUNTY SOLID WASTE DISPOSAL DISTRICT #1 - AGENDA

Regular Meeting

Meeting Date: Monday, November 28, 2022 Meeting Time 1:30 pm Location: Hearing Room, Lewis County Courthouse, Chehalis, WA

- I. Call to Order
- II. Verification of a Quorum
- III. Approval of Minutes October 25, 2022 Special Meeting
- IV. Public Comment on any final-action items listed on this agenda
- V. Public Hearing
- VI. Board Measures and Proposals

Resolution #005-22 - Approval of 2023 Budget for the Lewis County Solid Waste Disposal District #1, Fund 415

- VII. Transfer Station Operations
 - a. Community Litter Program Report
 - b. Transfer Station Tonnages
- VIII. Financial Reports
 - a. Monthly Reports October 2022
- IX. Miscellaneous Reports
- X. Approve Transfers from the Disposal District #1 Fund

Month of October 2022 Total	\$ 660,935
Payment for credit card fees	\$ 6,939
Professional Services & Supplies	\$ n/a
Payment to Department of Revenue for taxes	\$ 30,099
Payment to City of Centralia for host fee	\$ 16,750
Payment for hauling and disposal	\$ 341,935
Total payment operational expenses to Solid Waste Fund 401	\$ 212,353
Facility Rent for the month	\$ 1,859
Total payment to Solid Waste Fund 401 for East Lewis County Transfer Station	
Facility Rent for the month	\$ 51,000
Total payment to Current Expense for Centralia Transfer Station	

- XI. Staff Discussion
 - a. East County Curbside Recycling
 - b. Roll off Containers RFP
 - c. CTS and ELCTS Rental Agreements
- XII. Announcements
 - a. The December meeting will be at a special day and time due to the Holidays. The meeting will be December 27, 2022. Proper public notifications will be prepared.
- XIII. Adjournment

LEWIS COUNTY SOLID WASTE DISPOSAL DISTRICT #1 MEETING

Monday, November 28, 2022 at 1:30pm

Lewis County is providing a virtual meeting option.

Please see below:

ONLINE: Attend the meeting via Zoom Meeting at https://zoom.us/j/93204847215.

The passcode is 161490.

BY PHONE: To attend by phone, call 888-475-4499.

The meeting ID is 93204847215 and the passcode is 161490.

LEWIS COUNTY SOLID WASTE DISPOSAL DISTRICT #1 - MINUTES

Special Meeting

Meeting Date: Tuesday, October 25, 2022 Meeting Time: 1:00pm Location: Hearing Room, Lewis County Courthouse, Chehalis, WA

I. Disposal District Commissioner Sean D. Swope called the meeting to order at 1:15pm, Tuesday, October 25, 2022. Those in attendance:

Sean D. Swope
Lewis County Commissioner
Lindsey R. Pollock, DVM
Lewis County Commissioner
F. Lee Grose
Josh Metcalf
Lewis County Public Works Director
Tina Hemphill
Lewis County Public Works Deputy Director
Tom Rupert
LeMay Enterprises, Inc. District Manager
Rocky Lyon
Lewis County Solid Waste Manager

Teri Lopez Lewis County Solid Waste Administrative Assistant

- II. Quorum verified.
- III. Approve the minutes of the September 26, 2022 regular meeting.Motion by Lindsey R. Pollock, DVM and seconded by F. Lee Grose. Motion carried.
- IV. Public Comment on any final-action items listed on this agenda None.
- V. Public Hearing None.
- VI. Board Measures and Proposals None.
- VII. Transfer Station Operations Presented by Rocky Lyon, Solid Waste Manager.
 - a. Community Litter Program Report September.
 - Litter program coordinator cleaned up 9 illegal dumpsites removing 3,020 pounds of garbage, 12 tires, 1 television, and 1 refrigerator.
 - The contracted roadside litter crew spent 64 hours cleaning 48.5 miles removing 2,760 pounds of litter.
 - Volunteers in Centralia and throughout Lewis County spent 76.75 hours removing 95 bags of litter.
 - b. Transfer Station Tonnage September.

Combined CTS and ELCTS monthly tonnage was 8,219

YTD total tonnage was 78,660 which is 90% of estimated tonnage of 87,000.

- VIII. Financial Reports Presented by Rocky Lyon, Solid Waste Manager.
 - a. Monthly reports September.
 - Fund 415 revenue per the Paradigm scale report was \$970,972 and showed a net operating loss of \$173,635. The ending fund balance was \$3,308,511.
 - Fund 401 expenses.
 - Supplies.
 - Professional Services.
 - Equipment Rental.
 - Crane & Site Maintenance.
 - o Recycling Program.
 - Litter Program.
 - Moderate Risk Waste Program.

- IX. Miscellaneous Reports None.
- X. Approval of Transfers from Solid Waste Disposal District #1 to Lewis County Solid Waste Utility.

 Motion by F. Lee Grose and seconded by Lindsey R. Pollock, DVM to approve payments and transfers in the amount of \$1,144,607 for the month of September. Motion carried.
- XI. Staff Discussion Presented by Rocky Lyon, Solid Waste Manager.
 - a. East County Curbside Recycling.
 - Ordinance change in draft form.
 - Notice of Hearing being prepared.
 - Hearing to be held on November 29, 2022.
 - b. Roll off Containers RFP.
 - Proposals received by due date of October 14, 2022 and are being reviewed.
 - c. Paradigm Update.
 - Should be operational by February 1, 2023.
 - Update to include Point-n-Pay. This will eliminate the need for Solid Waste to collect a credit card fee. The fee will be built into the program and go directly to the vendor.
 - Proper signage will be displayed 90 days prior to the paradigm update taking effect.
 - d. CTS and ELCTS Rental Agreements.
 - Two year extensions in the preparation process for both facilities.
- XII. Announcements None.
- XIII. Adjournment With no further business, Motion by Lindsey R. Pollock, DVM and seconded by F. Lee Grose to adjourn the meeting at 1:28pm.

Respectfully submitted,

Teri Lopez Teri Lopez

Solid Waste Utility, Administrative Assistant

BEFORE THE BOARD OF LEWIS COUNTY SOLID WASTE DISPOSAL DISTRICT NO. 1

RE: APPROVAL OF 2023 BUDGET FOR THE LEWIS COUNTY)

SOLID WASTE DISPOSAL DISTRICT #1, FUND NO. 415	S) RESOLUTION NO. 005-22
WHEREAS, a budget (Exhibit A) has been prepared for the year Waste Disposal District #1, Fund No. 415; and,	ar 2023 operation of the Lewis County Solid
WHEREAS, this budget was recommended for approval by the Committee on October 12, 2022, and by the Lewis County So Advisory Committee on November 10, 2022; and,	· · · · · · · · · · · · · · · · · · ·
WHEREAS, the budget has been presented for discussion at t held November 28, 2022;	he regular meeting of the Disposal District
NOW, THEREFORE BE IT RESOLVED, that the Governing Board Solid Waste Disposal District #1, approves the 2023 budget for District #1, Fund No. 415, and approves its inclusion in the 20	or the Lewis County Solid Waste Disposal
PASSED IN REGULAR SESSION this 28 th day of November, 202	22.
	LEWIS COUNTY SOLID WASTE DISPOSAL DISTRICT NO. 1
	Sean D. Swope, Chair
ATTEST:	Lindsey R. Pollock, DVM, Vice Chair
Josh Metcalf, Clerk of the Board	F. Lee Grose, Member

Exhibit "A" as attached to Res. 005-22 dated November 28, 2022

FUND 415 BUDGET

		<u>2022</u>	<u>2023</u>		CHANGE 2022/2023	
	TONNAGE	87,000	92,000		5,000	Tonnage increase based on 3yr trend
REVENUE						
GARBAGE FEES	\$	8,900,000	\$ 9,450,000	\$	550,000	\$100 per ton fee plus \$250k for misc. materials
LATE FEES	\$	1,000	\$ 1,500	\$	500	Late fees paid by charge account customers
MISC REVENUE	<u>\$</u>	80,000	\$ 90,000	<u>\$</u>	10,000	Sale of recycling materials
	TOTALS \$	8,981,000	\$ 9,541,500	\$	560,500	
<u>EXPENDITURES</u>						
TRANSPORTATION & DISPOSAL	\$	4,651,673	\$ 5,027,248	\$	375,575	Morton \$68.18/ton; Centralia \$53.14/ton
HOST FEE	\$	201,000	\$ 201,000	\$	-	Host fee to City of Centralia
OBLIGATIONS TO UTILITY FUND 401	\$	2,964,182	\$ 3,277,624	\$	313,442	Transfer to Fund 401 for contracted services
CRANE RESERVE	\$	50,000	\$ 50,000	\$	-	\$50,000/yr per Resolution 004-18
CTS/ELCTS RENT	\$	634,308	\$ 634,308	\$	-	CTS: \$38,700 bond pymt/\$12,300 capital reserves and ELCTS: \$1,859
PROFESSIONAL SERVICES	\$	3,500	\$ 6,000	\$	2,500	State Audits
B&O TAX	\$	157,168	\$ 166,976	\$	9,808	B&O tax rate 1.75%
REPAIRS & MAINTENANCE	\$	-	\$ 25,000	\$	25,000	Long Haul box repairs
CREDIT/DEBIT CARD FEES	<u>\$</u>	55,000	\$ 75,000	\$	20,000	Credit card fees
	TOTALS \$	8,716,831	\$ 9,463,156	\$	746,325	
LOSS/GA	N FOR YEAR	\$264,169	\$78,344			

Page 6 of 13

Solid Waste Utility #1 Community Litter Cleanup Program Summary For the Month of October

Lewis County Inmate Litter Crew (Program on Hold due to Covid)		
Crew Hours		=
Road Miles		=
Weight (Pounds)		=
Other Item Fees (TV, Tires & Appliances)	\$ \$	-
Total Disposal Fees	\$	-
Illegal Dumpsites		
Hours		40.50
Dumpsites Cleaned		11.00
Weight (Pounds)		5,220.00
Other Item Fees (TV, Tires & Appliances)	\$	143.00
Total Disposal Fees	\$	474.67
Lewis County Contracted Litter Crew: Roadside		
Crew Hours		56.00
Road Miles		28.50
Weight (Pounds)		3,360.00
Other Item Fees (TV, Tires & Appliances)	\$ \$	-
Total Disposal Fees	\$	269.05
Lewis County Contracted Litter Crew: Interchanges & Intersections		
Crew Hours		-
Weight (Pounds)		-
Other Item Fees (TV, Tires & Appliances)	\$ \$	-
Total Disposal Fees	\$	-
Volunteer Litter Clean-up		
Hours		37.00
Weight (Pounds)		1,005.00
Bags Collected		67.00
Other Item Fees (TV, Tires & Appliances)	\$	-
Total Disposal Fees	\$	-

Totals may not foot due to rounding.

COMMUNITY LITTER CLEANUP PROGRAM 2022

	January	February	March	April	May	June	July	August	September	October	November	December	YTD Totals
Lewis County Inmate Litter Cre	ew						•		•		•		
Supervisor Hours Litter	-	-	-	-	-	-	-	-	-	-	-	-	-
Supervisor Hours Illegal dumping	-	-	-	-	-	-	-	-	-	-	-	-	-
Road Miles	-	-	-	-	-	-	-	-	-	-	-	-	-
Crew Hours	-	-	-	-	-	-	-	-	-	-	-	-	-
Road side disposal weight	-	-	-	-	-	-	-	-	-	-	-	-	-
Disposal Fees	\$ -	\$ -	\$ -	\$ -	\$ -	\$ -	\$ -	\$ -	\$ -	\$ -	\$ -	\$ -	\$ -
Illegal Dumpsites													
Hours	42.0	0 47.50	52.00	49.00	43.50	41.50	29.00	46.50	32.50	40.50	-	-	424.00
Dumpsites Cleaned	16.0	15.00	18.00	16.00	13.00	14.00	10.00	13.00	9.00			-	135.00
Pounds	15,520.0	5,340.00	4,880.00	4,100.00	3,760.00	3,980.00	5,060.00	4,020.00	3,020.00	5,220.00	_	-	54,900.00
Disposal Fees	\$ 711.9	1 \$ 1,278.63	\$ 472.75	\$ 378.73			\$ 373.78	\$ 476.72				\$ -	\$ 5,334.36
Lewis County Contracted Litte	r Crew: Roadsi	de											
Team Hours	-	32.00	16.00	64.00	32.00	64.00	32.00	80.00	64.00	56.00	-	-	440.00
Road Miles	42.0			33.00	14.50	23.50	21.80	56.50	48.50			_	295.30
Pounds of Litter Picked Up	_	5,180.00		5,000.00	2,200.00	2,960.00	1,020.00	3,680.00	2,760.00			-	28,060.00
Disposal Fees	\$ -	\$ 276.62	98.42	\$ 258.99	\$ 138.96				,			\$ -	\$ 1,672.96
Roads Cleane	d: Dieckman, Jeff	ries, Independence	e, Boistfort, King, V	Vildwood, Hwy 60)3								<u> </u>
Lewis County Contracted Litte	r Crew: Interch	anges & Inters	ections										
Team Hours	-	-	64.00	-	32.00	16.00	-	-	-	-	-	-	112.00
Pounds of Litter Picked Up	-	-	8,740.00	-	3,300.00	1,260.00	-	-	-	-	-	-	13,300.00
Other Items Picked Up	-	-	7 Tires	-	-	1 TV	-	-	-	-	-	-	-
Disposal Fees	\$ -	\$ -	\$ 487.74	\$ -	\$ 170.94	\$ 65.27	\$ -	\$ -	\$ -	\$ -	\$ -	\$ -	\$ 723.95
Interchanges cleane	d:												
Volunteer Litter Clean-up Wor	k												
Hours	62.0	75.50	144.50	139.50	121.50	132.00	70.50	97.50	76.75	37.00	-	-	956.75
Pounds of Litter Picked Up	1,832.0			2,745.00	3,315.00		1,410.00	1,395.00	1,418.00			_	20,470.00
Bags Collected	131.0	96.00	225.00	183.00	221.00	172.00	94.00	93.00	95.00			-	1,377.00
Disposal Fees	\$ 21.1	2 \$ 15.00) \$ -	\$ -	\$ -	\$ -	\$ -	\$ -	\$ -	\$ -	\$ -	\$ -	\$ 36.12

Centralia Volunteers: 21 groups (31 individuals), 67 bags, 1005 pounds, 37 hours

Chehalis Volunteers: None reported for October

Lewis County Volunteers: None reported for October

Lewis County Drug Court:

Litter Clean-up Events:

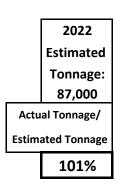
Totals may not foot due to rounding.

Illegal Dumpsites cleaned										
Road & Mile Post	Pounds	Other	Ot	her Fees	# of Sites					
Jackson Hwy MP 13	160		\$	-	1					
Park Rd MP 1	280		\$	-	1					
Meier Rd MP 2	220		\$	-	1					
Haywire Rd MP 1	280		\$	-	1					
Centralia Alpha Rd. MP 5.5	140		\$	-	1					
Shanklin Rd MP 1	180	1 Appliance	\$	10.00	1					
King Rd MP 5	260		\$	-	1					
King Rd MP 8.5	1020	12 Tires 5 Semi Tires & 1	\$	60.00	1					
King Rd MP 8.5	1500	Fridge			1					
Buckhorn Rd MP 1.5	360	7 Tires	\$	73.00	1					
Jones Rd MP 3	820		\$	-	1					
	5220		\$	143.00	11					

LEWIS COUNTY SOLID WASTE UTILITY - TONNAGES

Month	Central Transfer Station									
	2021	2022	Difference							
January	7,635	6,442	(1,193)							
February	5,156	6,265	1,109							
March	7,091	7,574	483							
April	7,033	6,921	(112)							
May	6,940	8,716	1,776							
June	7,339	7,734	395							
July	9,522	12,966	3,444							
August	7,687	8,014	327							
September	8,034	7,303	(731)							
October	6,771	8,448	1,677							
November	6,729	-								
December	5,728	-	_							
Total										
Tonnage	85,665	80,381								

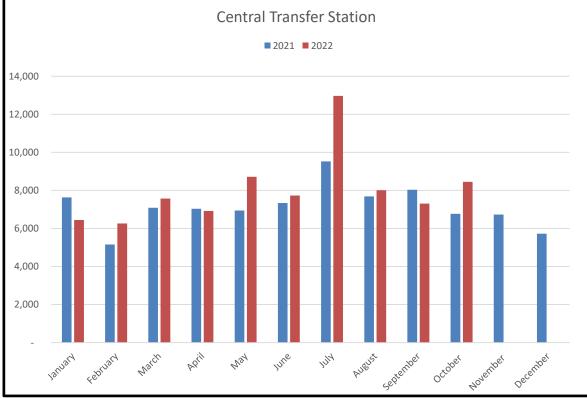
	East	Lewis Cou	ınty
Month	Tra	nsfer Stat	ion
	2021	2022	Difference
January	647	663	16
February	567	635	68
March	832	659	(173)
April	874	678	(196)
May	823	776	(47)
June	992	808	(184)
July	1,091	643	(448)
August	962	950	(12)
September	922	916	(6)
October	730	829	99
November	673	-	
December	594	-	
Total			
Tonnage	9,707	7,556	

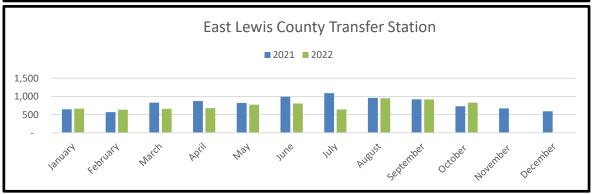


87,937

2022 Total

7,104 6,899 8,233 7,598 9,492 8,542 13,609 8,964 8,219 9,277





Solid Waste Disposal District #1 Fund 415 Monthly Report October 2022

Beginning Fund 415 Balance		\$ 3,308,511	
Revenue:			
SW Sales & Services	953,343		99.50%
Late Fees	145		0.02%
Over/Short	-		0.00%
Recycling/Miscellaneous Revenue	4,608		0.48%
Total Revenue		958,096	100.00%
Expenses:			
Business & Occupational Service Tax	14,841		2.25%
Refuse Tax	15,258		2.31%
Professional Services & Supplies	-		0.00%
Building/Facility Rent	52,859		8.00%
Hauling & Disposal	341,935		51.74%
Credit Card Fees	6,939		1.05%
Host Fee	16,750		2.53%
Monthly Payment to Fund 401	212,353		32.13%
Total Expenses		<u>660,935</u>	100.00%
	Net Operating Loss	 297,161	
	Ending Fund Balance	\$ 3,605,672	

Landfill Closure Reserve 287,993

Note: Following page 11 shows detailed listing of monthly transfer.

Incurred expenses were calculated based on our reported out-bound tonnage.

This interim report is unaudited and intended for management purposes only. Totals may not foot due to rounding

SOLID WASTE DISPOSAL DISTRICT FUND 415 2022

83.33% OF YEAR ELAPSED

	January	February	March	April	May	June	July	August	September	October	November	December	YTD TOTALS	BUDGET	% YTD/Budget
Revenue:															
SW Sales & Services	268,875	306,980	821,192	782,138	832,021	907,993	987,574	986,780	955,954	953,343	-	-	7,802,849	8,900,000	87.67%
Late Fees paid by Customers	220	65	170	205	110	160	40	40	70	145	-	-	1,225	1,000	122.50%
Over/Short	(12)	(3)	(129)	(27)	(31)	(39)	24	(74)	98	0	-	-	(193)	-	
Recycling/Misc. Revenue	-	9,645	-	16,645	15,500	13,191	1,010	718	14,850	4,608	-	-	76,167	80,000	95.21%
	269,083	316,687	821,232	798,961	847,600	921,305	988,648	987,463	970,972	958,096	-	-	7,880,048	8,981,000	87.74%
Expenses:															
Credit Card Fees	5,338	5,602	5,945	7,884	7,455	7,910	8,837	7,915	7,741	6,939	-	-	71,565	55,000	130.12%
Refuse Tax	12,106	11,926	13,380	13,430	14,024	15,069	32,192	15,897	15,829	15,258	-	-	159,111	-	
Business & Occupation Tax	13,005	12,938	14,798	15,045	17,386	16,464	24,759	17,786	16,656	14,841	-	-	163,679	157,168	104.14%
Professional Services	-	-	-	-	-	-	-	-	-	-	-	-	-	3,500	0.00%
*Building/Facility Rent	52,859	52,859	52,859	52,859	52,859	52,859	52,859	52,859	52,859	52,859	-	-	528,590	634,308	83.33%
Hauling / Disposal	113,355	444,986	360,926	404,522	291,369	354,426	419,234	473,343	775,236	341,935	-	-	3,979,333	4,651,673	85.55%
Host Fee	16,750	16,750	16,750	16,750	16,750	16,750	16,750	16,750	16,750	16,750	-	-	167,500	201,000	83.33%
Utility Fund Contracted Services	216,574	221,743	204,571	171,669	204,739	463,243	194,504	167,972	259,536	212,353	-	-	2,316,904	3,014,182	76.87%
	429,987	766,804	669,229	682,159	604,582	926,721	749,135	752,522	1,144,607	660,935	-	-	7,386,682	8,716,831	84.74%
					_										
Net Operating Income	(160,904)	(450,117)	152,004	116,802	243,018	(5,416)	239,513	234,942	(173,635)	297,161	-	-	493,367		

Totals may not foot due to rounding.

This spreadsheet is intended to compare the Solid Waste Disposal District YTD totals to the Solid Waste Disposal District budget. Fund 415 balance can be found on the Solid Waste Disposal District monthly report.

*Breakdown of building/facility rent: CTS monthly rent is \$51,000 and the ELCTS monthly rent is \$1859. CTS monthly rent payments increased from \$38,700 to \$51,000 in Jan. 2010. \$38,700 goes toward a bond payment and \$12,300 is reserved in Solid Waste Fund 401 for capital improvements. Per BOCC Resolution #19-292, when the bond is fully paid in Dec. 2024, the entire \$51,000 payment will be reserved in the Solid Waste capital improvement reserve.

Solid Waste Utility Fund 401 Monthly Report October 2022

Revenue:			
Grants	-		0.00%
Reimbursement for Litter Program	15,250		6.65%
Misc Revenue	<u> </u>		0.00%
Insurance Recovery	-		0.00%
Rent From Disposal District	1,859		0.81%
Payment From Disposal District	212,353		92.54%
Total Revenue		229,462	100.00%
Expenses:			
Admin & Transfer Station Programs			
Salaries & Fringe Benefits	116,647		50.83%
Supplies / Small Tools / Equipment	1,822		0.79%
Fuel Consumed	75		0.03%
Professional Services	16,894		7.36%
Utilities	2,820		1.23%
Miscellaneous	10,404		4.53%
Equipment Rental	600		0.26%
ER&R Interfund	17,528		7.64%
Interfund	-		0.00%
Crane & Site Maintenance	124		0.05%
Training / Travel / Subscription	-		0.00%
Recycling Program	13,450		5.86%
Litter Program	23,966		10.44%
Code Compliance Program	-		0.00%
Nuisance Abatement	-		0.00%
Landfill Closure Program	6,844		2.98%
Moderate Risk Waste Program	18,288		7.97%
Capital Improvements	_		0.00%
Total Expenses		229,462	100.00%
NET OPERATING INCOME			
	Code Compliance/Nuisance Abatement	114,876	
	Crane Reserve (2022)	85,699	
	Capital Reserve (2010 to 2021)	600,654	
	Capital Neselve (2010 to 2021)	000,034	

Note: This interim report is unaudited and intended for management purposes only. Totals may not foot due to rounding.

Total Reserve Balance

801,229

SOLID WASTE UTILITY FUND 401 2022

91.67% OF YEAR ELAPSED

Litter Grant Rent From Disposal District Risc. Revenue Insurance Recovery Reimbursement from Litter Crew Reimbursement From Disposal District 1,859 Risc. Revenue 1	May June	ly	August	September	October	November	December	YTD TOTALS	BUDGET	% YTD/Budget
WRRED & LSWFA Grant -										
Litter Grant Rent From Disposal District Risc. Revenue Insurance Recovery Reimbursement from Litter Crew Reimbursement from Disposal District 1,859 Risc. Revenue 1	12.726		44 77/			24.626		00.140	450 220	FC F00/
Rent From Disposal District	13,736 - 41,421 -		- 41,776 - 29,352		45.25	34,636	-	90,148 86,023	159,328 88,850	56.58% 96.82%
Misc. Revenue Insurance Recovery - <	1,859 1,859	4.0	359 1,859		- 15,25 9 1,85		-	20,449	22,308	91.67%
Insurance Recovery - - - - - - - - -	1,839	1,0	1,655	1,03	1,65	1,859	-	20,449	400	0.00%
Reimbursement from Litter Crew 216,574 221,743 204,571 171,669 218,433 223,602 206,430 189,591 218,433 223,602 206,430 189,591 218,433 223,602 206,430 189,591 218,433 223,602 206,430 189,591 218,433 223,602 206,430 189,591 218,433 223,602 206,430 189,591 218,433 223,602 206,430 189,591 218,431 2589 2341 2			-	20,00	-	-	-	20,000	400	0.00%
Payment From Disposal District 216,574 221,743 204,571 171,669 2218,433 223,602 206,430 189,591 23 223,602 206,430 189,591 23 23 23 23 23 23 23 2	-	69,0	007	20,00	0		_	85,160	181,411	46.94%
Salary & Benefits 124,883 124,811 115,668 118,970 115,991 12,589 12,589 13,536 14,000 14,	204.739 463.243	69,u 94.5		259,53	6 212,35	-	-	2,316,904	3,014,182	76.87%
Expenses:	261.755 465.102		160 240,959				-	2,516,904	3,014,182	75.54%
Salary & Benefits 124,883 124,811 115,668 118,970 1 Supplies/Small Tools & Equipment 3,284 1,689 2,341 2,589 - Professional Services 12,694 44,062 22,273 5,212 - <	201,/33 403,102)5,4	160 240,955	281,35	229,40	30,495	-	2,010,004	3,400,479	75.54%
Supplies/Small Tools & Equipment 3,284 1,689 2,341 2,589 Fuel Consumed - 51 59 - Professional Services 12,694 44,062 22,273 5,212 Utilities 292 2,036 2,430 1,996 Miscellaneous 1,513 515 2,045 65 Equipment Rental 285 - - 3,576 Equipment Rental Interfund - - - - Interfund - - - - - Crane & Site Maintenance - 10,738 1,156 137 137 Training & Travel - <td></td>										
Fuel Consumed - 51 59 -	123,202 123,808	18,2	252 118,252	124,61	0 116,64	7 -	-	1,209,102	1,496,710	80.78%
Professional Services 12,694 44,062 22,273 5,212 Utilities 292 2,036 2,430 1,996 Miscellaneous 1,513 515 2,045 65 Equipment Rental 285 - - 3,576 Equipment Rental Interfund - - - - Interfund - - - - - Crane & Site Maintenance - 10,738 1,156 137 137 17 17 10,040 12,044 </td <td>4,763 2,349</td> <td>4,0</td> <td>021 6,450</td> <td>7,61</td> <td>8 1,82</td> <td>2 -</td> <td>-</td> <td>36,926</td> <td>60,500</td> <td>61.03%</td>	4,763 2,349	4,0	021 6,450	7,61	8 1,82	2 -	-	36,926	60,500	61.03%
Utilities 292 2,036 2,430 1,996 Miscellaneous 1,513 515 2,045 65 Equipment Rental 285 - - 3,576 Equipment Rental Interfund - - - - Interfund - - - - - Crane & Site Maintenance - 10,738 1,156 137 137 Training & Travel -	155 19,657	:	170 13,855	i	- 7	-	-	34,022	30,000	113.41%
Miscellaneous 1,513 515 2,045 65 Equipment Rental 285 - - 3,576 Equipment Rental Interfund - - - - Interfund - - - - - Crane & Site Maintenance - 10,738 1,156 137 137 Training & Travel - - - - - - Recycling Program 9,163 11,470 10,040 12,044	11,064 26,976	49,2	271 11,995	18,67	4 16,89	1 -	-	219,116	251,184	87.23%
Equipment Rental 285 - - 3,576 Equipment Rental Interfund - - - - - Interfund -	1,957 2,084	1,	763 1,859	2,46	0 2,82	-	-	19,697	34,000	57.93%
Equipment Rental Interfund	65 617		65 351	. 6	5 10,40	1 -	-	15,705	16,238	96.72%
Interfund	300 3,162	:	300	5,05	5 60	-	-	13,578	15,240	89.10%
Crane & Site Maintenance - 10,738 1,156 137 Training & Travel - - - - Recycling Program 9,163 11,470 10,040 12,044 Landfill Closure 1,442 1,674 3,264 2,398 Code Compliance Support - - - - Nusiance Abatement - - - - Litter Program 6,769 12,968 37,747 30,824 Moderate Risk Waste 8,109 13,588 9,407 11,780 Capital Improvements/Repairs - - - -	- 107,208	17,5	528 17,528	18,54	8 17,52	-	-	178,340	214,416	83.17%
Training & Travel	- 75,758	5,8	354	13,55	4		-	95,165	156,808	60.69%
Recycling Program 9,163 11,470 10,040 12,044 Landfill Closure 1,442 1,674 3,264 2,398 Code Compliance Support - - - - Nusiance Abatement - - - - Litter Program 6,769 12,968 37,747 30,824 Moderate Risk Waste 8,109 13,588 9,407 11,780 Capital Improvements/Repairs - - - -	36,094 25,134	1,/	189 5,975	6,54	3 12	1 -	-	87,390	214,000	40.84%
Landfill Closure 1,442 1,674 3,264 2,398 Code Compliance Support - - - - - Nusiance Abatement -	300 52	:	320		-		-	672	1,553	43.27%
Code Compliance Support - - - - -	16,132 14,919	19,2	285 13,187	12,26	0 13,45	-	-	131,948	174,303	75.70%
Nusiance Abatement	6,959 2,697	1,6	539 10,061	3,77	6 6,84	1 -	-	40,754	113,804	35.81%
Litter Program 6,769 12,968 37,747 30,824 Moderate Risk Waste 8,109 13,588 9,407 11,780 Capital Improvements/Repairs - - - -			-	25,00	0	- 75,000	-	100,000	100,000	100.00%
Moderate Risk Waste 8,109 13,588 9,407 11,780 Capital Improvements/Repairs - - - -			-		-		-	-	-	0.00%
Capital Improvements/Repairs	30,828 36,208		918 29,854			5 -	-	259,817	280,361	92.67%
	9,396 11,636	24,5	585 11,292	13,49	8 18,28	-	-	131,578	168,745	77.97%
168,433 223,602 206,430 189,591 2	20,540 12,837		-	-	-		-	33,377	83,400	40.02%
	261,755 465,102	35,4	160 240,959	281,39	5 229,46	2 75,000	-	2,607,186	3,411,262	76.43%
Net Operating Income/Loss 50,000						- (38,505)	_	11,495		

CRANE RESERVE PAYMENT

Notes: Totals may not foot due to rounding.

This sheet is intended to compare Solid Waste Utility YTD to the Solid Waste Utility Budget. Fund 401 reserve balances can be found on the Solid Waste Utility report.